CDS INFOLINE

February 2021

Operational Highlights of Central Depository Systems (Pvt) Ltd of Sri Lanka (CDS) (A fully owned subsidiary of Colombo Stock Exchange)

> Phone: +94 11 2 356 456 Fax: +94 11 2 440 396 Email: <u>cds@cse.lk</u> Website: <u>www.cds.lk</u>





February 2021

AT A GLANCE



Value of Securities (LKR)as at 28th Feb

Local Individual - 580,191,924,128.80 Local Institutional - 1,963,820,025,035.59 Foreign Individual - 49,128,866,964.96 Foreign Institutional - 655,666,595,353.16

Volume of Securities as at 28th Feb

Local Individual - 22,464,873,883 Local Institutional - 67,197,754,581 Foreign Individual - 2,657,326,274 Foreign Institutional - 23,535,264,180





Main Operational Stats for February

Total Number of Deposits - 42,644 De-Mat Accounts Opened - 4,176 Transfer of Shares - 3,036 Total e-Service Subscriptions - 6,408

Total De-Mat Accounts (Excluding Multiple)as at 28th Feb

Local Individual - 631,339 Local Institutional - 10,917 Foreign Individual - 4,848 Foreign Institutional - 5,697



WWW.CDS.LK



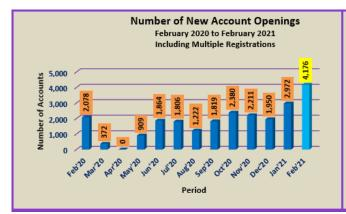
Operational Highlights

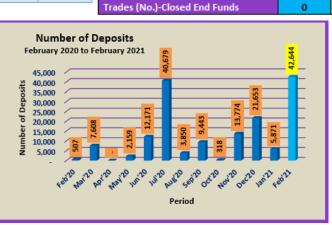
Major Operations	Feb-21	Jan-21	Dec-20	Nov-20	Oct-20	Sep-20	Feb-20
New Accounts (No.)	4,176	2,972	1,950	2,211	2,380	1,819	2,078
Deposits (No.)	*42,644	5,871	21,653	13,774	318	9,443	507
Withdrawals (No.)	1	0	0	0	1	1	0
Transfers (No.)	3,036	1,909	1,694	918	1,345	2,113	1,615
Trades (No.) - Equity	575,089	962,957	507,432	484,627	549,189	432,743	79,992
Trades (No.)-Closed End Funds	0	0	0	37	63	79	24
Market Days (No.)	18	18	21	21	20	21	18
Listed Companies (No.)	283	283	283	285	285	285	290
Participants (No.)	45	45	45	45	45	45	44

*Deposits in February 2021 include 42,321 direct deposits made due to Subdivisions, Right Issues, Initial public Offers and Capitalization of Reserves.

e-Services Enrollment	As at 28 th Feb 2021	Feb 2021	As at 31 st Jan 2021
SMS	23,359	2,868	20,491
e-Statements	54,841	3,540	51,301

Comparative analysis	on month	y basis as	a percenta	age		
	Feb	Jan	Dec	Nov	Oct	
	21	21	20	20	20	New Accounts (No.)
						Deposits (No.)
New Accounts (No.)	40.51	52.41	-11.80	-7.10	30.84	Withdrawals (No.)
Deposits (No.)	626.35	-72.89	57.20	4,224.84	-96.63	Transfers (No.)
Trades (No.) - Equity	-40.28	89.77	4.71	-11.76	26.91	Trades (No.) - Equity
			=			





Annual Comparison

CUMALATIVE

2020

3,058

960 0

4,660

177,086

70

2021

7,148

48,515

1 4,945

1,538,046

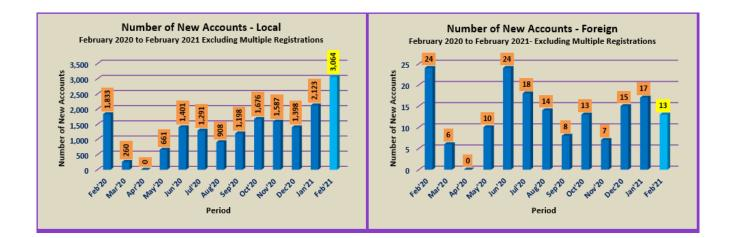


Number of CDS Accounts by Investor Category

	Feb-21	Jan-21	Dec-20	Nov-20	Oct-20	Sep-20	Feb-20
Local Individuals (No.)	631,339	628,376	626,343	625,026	623,470	621,854	616,305
Foreign Individuals (No.)	4,848	4,843	4,833	4,825	4,824	4,819	4,788
Local Companies (No.)	10,917	10,816	10,726	10,645	10,614	10,554	10,384
Foreign Companies (No.)	5,697	5,689	5,682	5,675	5,669	5,661	5,612
Total Excluding Multiple Registrations	652,801	649,724	647,584	646,171	644,577	642,888	637,089
Total De-Mat Accounts Including Multiple Registrations	859,797	855,621	852,649	850,699	848,488	846,108	838,115

De-Mat Account Categories as a Percentage against Total Registrations Excluding Multiple Registrations (%)

	Feb-21	Jan-21	Dec-20	Nov-20	Oct-20	Sep-20	Feb-20
Local Individuals (No.)	96.71	96.71	96.72	96.73	96.73	96.73	96.74
Foreign Individuals (No.)	0.74	0.75	0.75	0.75	0.75	0.75	0.75
Local Companies (No.)	1.67	1.66	1.66	1.65	1.65	1.64	1.63
Foreign Companies (No.)	0.87	0.88	0.88	0.88	0.88	0.88	0.88
Total Excluding Multiple Registrations	100.00	100.00	100.00	100.00	100.00	100.00	100.00





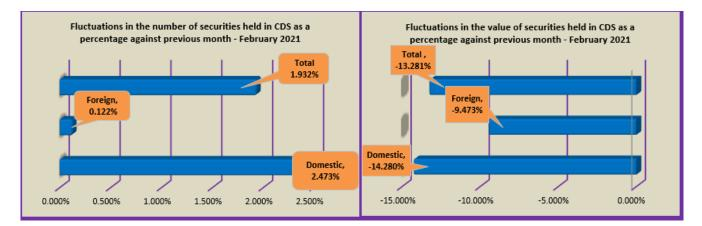
Securities Held in Custody (Nos.)	Feb-21	Jan-21	Dec-20	Nov-20	Feb-20
Domestic	89,662,628,464	87,499,061,667	87,106,443,435	86,402,729,527	72,575,459,862
Foreign	26,192,590,454	26,160,588,013	26,260,459,921	26,287,807,889	26,885,155,014
Total	115,855,218,918	113,659,649,680	113,366,903,356	112,690,537,416	99,460,614,876

Value & Quantity of the Securities held in the CDS

Comparative Analysis on Fluctuations (Change)	Feb-21	Jan-21	Dec-20
Domestic	2.473%	0.451%	0.814%
Foreign	0.122%	-0.380%	-0.104%
Total	1.932%	0.258%	0.600%

Securities Held in Custody (Rs.)	Feb-21	Jan-21	Dec-20	Nov-20	Feb-20
Domestic	2,544,011,949,164	2,967,818,100,097	2,255,181,828,920	2,087,796,281,377	2,020,021,367,714
Foreign	704,795,462,318	778,544,586,232	684,153,136,192	638,279,671,380	624,820,781,794
Total	3,248,807,411,483	3,746,362,686,329	2,939,334,965,111	2,726,075,952,757	2,644,842,149,508

Comparative Analysis on Fluctuations (Change)	Feb-21	Jan-21	Dec-20
Domestic	-14.280%	31.600%	8.017%
Foreign	-9.473%	13.797%	7.187%
Total	-13.281%	27.456%	7.823%

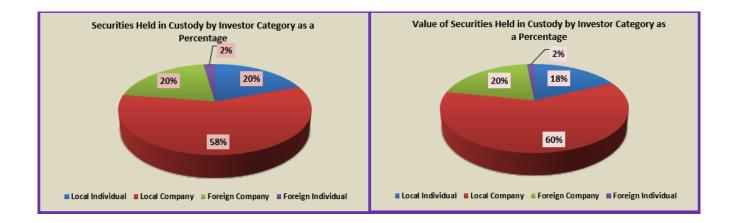




Value & Quantity of the Securities held in the CDS by Investor Category February 2021

Investor Category	Equity Holding	Corporate Debt Holding	Total Holding	
Local Individual	22,205,109,511	259,764,372	22,464,873,883	
	22,203,103,311	200,704,072	22,404,073,003	
Local Company	65,028,842,388	2,168,912,193	67,197,754,581	
Foreign Company	23,532,361,580	2,902,600	23,535,264,180	
Foreign Individual	2,654,099,711	3,226,563	2,657,326,274	
Total	113,420,413,190	2,434,805,728	115,855,218,918	

Investor Category	Equity Value	Corporate Debt Value	Total Value	
Local Individual	554,112,524,666.50	26,079,399,462.30	580,191,924,128.80	
Local Company	1,746,268,646,151.65	217,551,378,883.94	1,963,820,025,035.59	
Foreign Company	655,376,090,138.00	290,505,215.16	655,666,595,353.16	
Foreign Individual	48,802,236,687.95	326,630,277.01	49,128,866,964.96	
Total	3,004,559,497,644.10	244,247,913,838.41	3,248,807,411,482.51	

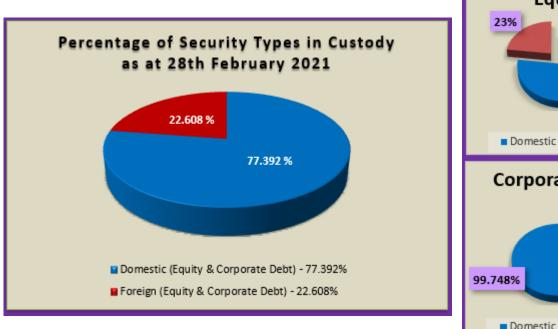




Holdings	Equity	Corporate Debt	Total
Domestic	87,233,951,899	2,428,676,565	89,662,628,464
Foreign	26,186,461,291	6,129,163	26,192,590,454
Market Value	Equity	Corporate Debt	Total
	Equity	Corporate Debt	TOLAI
Domestic	2,300,381,170,818.15	243,630,778,346.24	2,544,011,949,164.39
Foreign	704,178,326,825.95	617,135,492.17	704,795,462,318.12

Holdings	in CDS	as at 28 th	February	2021
----------	--------	------------------------	----------	------

Quantity		Market Value (LKR)	
Equity	113,420,413,190	3,004,559,497,644.10	
Debentures	2,434,805,728	244,247,913,838.41	





De-Mat Percentages of S	Securities
-------------------------	------------

DE-MAT PERCENTAGE FOR EQUITY	97.3%
DE-MAT PERCENTAGE FOR CORPORATE DEBT	100%



Corporate Actions and New Listings Completed in February 2021				
Debt IPO	First Capital Holdings PLC	CFVF.D0502 CFVF.D0503		
	E B Creasy & Company PLC	EBCR.N0000		
	Lanka Aluminium Industries PLC	LALU.N0000		
	Amaya Leisure PLC	CONN.N0000		
	Haycarb PLC	HAYC.N0000		
Sub-Divisions	Hayleys Fabric PLC	MGT.N0000		
	Dipped Products PLC	DIPD.N0000		
	Heyleys Fibre PLC	HEXP.N0000		
	Kelani Valley Plantations PLC	KVAL.N0000		
	Hayleys PLC	HAYL.N0000		
	Talawakelle Tea Estates PLC	TPL.N0000		

<u>www.cds.lk</u>